

SAN MATEO COUNTY LAW LIBRARY
710 Hamilton Street
Redwood City, CA 94063
650-363-4913
www.smclawlibrary.org

January 23, 2025

BOARD OF LAW LIBRARY TRUSTEES MEETING

LOCATION: CONFERENCE ROOM, SAN MATEO COUNTY LAW LIBRARY 710 HAMILTON STREET, REDWOOD CITY, CALIFORNIA 94063

Zoom Meeting ID 233 094 3330 Remote attendance by Trustee Brown at 2000 Broadway Street Redwood City, CA 94063

Materials related to an item on this Agenda are available for public inspection at the Law Library during normal business hours.

Meetings are accessible to people with disabilities. Individuals who need special assistance or a disability-related modification or accommodation to participate in this meeting, or who have a disability and wish to request an alternative format for the agenda, meeting notice, agenda packet or other writings that may be distributed at the meeting, should contact the Law Library at least three (3) days prior to the meeting. Notification in advance of the meeting will enable the Law Library to make reasonable arrangements to ensure accessibility to this meeting and materials related to it.

Members of the public may be heard on any item on the agenda. Persons addressing the Board will be limited to two minutes unless the President of the Board grants a longer period of time. The Board will only allow comments by members of the public on an item on the agenda during discussion of the item.

THURSDAY, JANUARY 23, 2025 12:15 P.M.

AGENDA

- 1. CLOSED SESSION
- 2. REGULAR SESSION
 - a. Report on closed session
 - b. Approval of Minutes of the Thursday, November 14 meeting.
 - c. Acceptance of Report of Expenses for Period 3 (September), Period 4 (October) and Period 5 (November)
 - d. Discussion/Informational Updates and Policy Decisions:
 - Board of Trustees Reappointments for 2025
 - Payroll Deductions and CalPERS
 - XSpouse quote
 - MOU renewal with Bay Area Legal Aid
 - Other matters of interest

Page 1 of 2

- e. Report of the San Mateo County Bar Association
- f. Public open comment.
- 3. ADJOURNMENT

2025 MEETING SCHEDULE NEXT MEETING MARCH 27, 2025

Mark Your Calendar! 2025 San Mateo County Law Library Board of Trustees Meeting Schedule:

- March 27, 2025
- May 22, 2025
- July 24, 2025
- September 25, 2025
- November 13 or 20?

	DETAILED MONTHLY EXPENSES				
	ID	Payee	Comments	Amount	
	14475	CalPERS	GASB-68 - Reports and Schedules	\$700.00	
	14476	CalPERS	Classic contributions	\$726.15	
	14477	Calpers	Classic contributions	\$1.29	
	14478	CalPERS	Pepra contributions	\$470.28	
	14479	EBSCO	Legal Info Source 7/1/24-6/30/2025	\$2,077.51	
	-				
	14480	Ingram Library Services	Legal research	\$34.82	
	14481	Ingram Library Services	Every Landlords Legal	\$33.79	
	14482	ALM	Verdict search 4/15/2024-4/14/2025	\$1,895.00	
	14483	Cubing, Ino	IT Consulting	\$862.00	
	14484	USA Direct Cleaning	August 2024 9 cleanings	\$945.00	
	14485	USA Direct Cleaning	June 2024 9 cleanings	\$945.00	
	14486	Daily Journal	So. Calif Judicial Profiles	\$283.50	
	14487	Daily Journal	No Calif Court Rules	\$326.00	
	14488	Xerox	Meter Usage	\$208.68	
	14489	LexisNexis-Matthew Bender	contract # 36577685 Lexis Digital Library contract	\$4,670.11	
	14490	UC Regents (CEB)	Contract # 30377083 Lexis Digital Library Contract	\$320.98	
	14491	UC Regents (CEB)		\$481.02	
	14492	UC Regents (CEB)		\$268.96	
	14493	UC Regents (CEB)		\$356.86	
	14494	UC Regents (CEB)		\$403.01	
	14495	UC Regents (CEB)		\$416.19	
	14496	UC Regents (CEB)		\$490.91	
	14497	UC Regents (CEB)		\$385.43	
ြ	14498	CalPERS	Annual Unfunded Accrued Liability	\$5,128.25	
Operations	14499	CalPERS	Annual Unfunded Accrued Liability	\$164.58	
ati	14500	CalPERS	Delinquent Payroll	\$200.00	
ber	14501	CalPERS	Annual Unfunded Accrued Liability	\$5,128.25	
Ō	14502	CalPERS	Annual Unfunded Accrued Liability	\$164.58	
	14503	NCLC	Auto Fraud/Consumer Bankruptcy	\$410.00	
	14504	West Group, Thomson Reuters	Library Plan Charges - Digital Library	\$3,376.26	
	14505	West Group, Thomson Reuters	Library Plan Charges - Online Software Subscription	\$1,713.60	
	9/4/2024	Canva	Library Flam Charges - Offline Software Subscription	\$1,713.00	
	9/4/2024	Wall St. Journal		\$15.57	
		Joe Kirey #396		\$55.00	
		Account Analysis		\$30.64	
		San Jose Mercury News		\$59.60	
		Paula Edmondson #362		\$661.50	
	9/17/2024			\$29.40	
	9/17/2024			\$96.30	
		Zip Recruiter		\$9.99	
	9/18/2024	Withdrawal		\$300.00	
	9/19/2024	Lisa Janny #363		\$287.50	
	9/20/2024	Hartford Insurance		\$3,222.00	
	9/24/2024	Maguire Insurance		\$4,153.00	
		Cavanagh, Smith, Habel Insurance Ager	ncy #361	\$715.90	
	9/25/2024			\$451.75	
		Rock n Wraps and Kabobs		\$130.73	
	9/30/2024	Paula Edmondson #364		\$777.00	
			Total Next Page		

1		
	Subtotal:	\$44,598.88
	Blake, Larry	\$535.50
	Bracco, Caroline	\$8,652.80
	Brill, Margaret Ruth	\$2,998.80
	Conventini, Antonella	\$6,160.00
<u> 8</u>	Cubing, Ino	\$0.00
Benefits	Cubing, Isabelle	\$157.08
] Sen	Harden, Brittany	\$204.00
∞5	Jimenez, Vanessa	\$0.00
등	Krehnke, Isabel	\$275.00
Payroll	Woods, Marcia	\$2,856.00
2	Medicare & FICA	745.61
	Active Employee Benefits	1578.7
	Retired Employee Benefits	972.17
	Subtotal:	\$24,600.16
	Total Monthly Expenses:	\$69,199.04

	DETAILED	MONTHLY INCOME	
Fund	Income Source	Comments	Amount
	Filing Fees		\$54,846.58
SMC Trust	Interest		
<u>F</u>	Credits/Refunds		\$385.00
) M	Other		
		Subtotal:	\$55,231.58
	Photocopier		\$145.00
	Computer Printing		\$158.00
	Conference Room Rental		\$0.00
	Deed Form Sales		\$30.00
	MCLE Tape Circulation		\$0.00
	24-hour Material Circulation		\$34.00
ᆇ	Extra Computer Time		\$10.00
3an	Lost Book Replacement		\$0.00
CitiBank	Vendor Credits/Refunds		\$0.00
0	SVCF Deposits		\$0.00
	Grants		\$0.00
	Overdue Fines		\$0.00
	Transfers		\$0.00
	Square Transactions		\$0.00
	Other		\$0.00
		Subtotal:	\$377.00
		Total Monthly Income:	\$55,608.58

		eptember Expense	S			Fiscal Year
Expense Category	SMC Trust Acct.	CitiBank Acct.	Acct. Totals	YTD Expenses	Budgeted YTD	Budget
PAYROLL						
Full time	\$14,812.80	\$0.00	\$14,812.80	\$44,132.00	\$50,075.00	\$200,300.00
Part time	\$7,026.38	\$0.00	\$7,026.38	\$21,657.11	\$26,875.00	\$107,500.00
Subtotal :	\$21,839.18	\$0.00	\$21,839.18	\$65,789.11	\$76,950.00	\$307,800.00
BENEFITS						
CalPERS Retirement	\$2,097.72	\$0.00	\$2,097.72	\$6,857.48	\$7,250.00	\$29,000.00
CalPERS UAL	\$10,585.66	\$0.00	\$10,585.66	\$15,878.49	\$14,000.00	\$56,000.00
CalPERS Pension Prefunding*	\$0.00	\$0.00	\$0.00	\$0.00	\$0.00	\$0.00
Medicare & FICA	\$745.61	\$0.00	\$745.61	\$2,276.63	\$2,500.00	\$10,000.00
Prior OASDI	\$0.00	\$0.00	\$0.00	\$0.00	\$0.00	\$0.00
Active Employee Benefits	\$1,578.70	\$0.00	\$1,578.70	\$4,736.10	\$8,000.00	\$32,000.00
Retired Employee Benefits	\$972.17	\$0.00	\$972.17	\$2,916.51	\$4,000.00	\$16,000.00
Subtotal :	\$15,979.86	\$0.00	\$15,979.86	\$32,665.21	\$35,750.00	\$143,000.00
LIBRARY RESOURCES						
New Materials	\$0.00	\$0.00	\$0.00	\$0.00	\$3,625.00	\$14,500.00
Print Resources	\$7,177.73	\$75.17	\$7,252.90	\$16,843.94	\$27,125.00	\$108,500.00
Electronic Resources	\$10,766.22	\$0.00	\$10,766.22	\$29,149.39	\$12,750.00	\$51,000.00
Subtotal :	\$17,943.95	\$75.17	\$18,019.12	\$45,993.33	\$43,500.00	\$174,000.00
OPERATIONAL EXPENSES						
Insurance	\$0.00	\$8,090.90	\$8,090.90	\$8,090.90	\$2,125.00	\$8,500.00
Copy Machines	\$208.68	\$0.00	\$208.68	\$626.04	\$625.00	\$2,500.00
Capital Improvements	\$0.00	\$0.00	\$0.00	\$0.00	\$2,500.00	\$10,000.00
Office Supplies	\$0.00	\$451.75	\$451.75	\$1,095.12	\$875.00	\$3,500.00
Use Tax	\$0.00	\$0.00	\$0.00	\$0.00	\$0.00	\$0.00
Catering	\$0.00	\$130.73	\$130.73	\$476.78	\$600.00	\$2,400.00
Tech Support	\$862.00	\$0.00	\$862.00	\$2,512.00	\$2,250.00	\$9,000.00
Support Software	\$0.00	\$14.99	\$14.99	\$290.11	\$1,200.00	\$4,800.00
Building Maintenance	\$1,890.00	\$55.00	\$1,945.00	\$2,027.50	\$1,275.00	\$5,100.00
Bookkeeping Support	\$0.00	\$1,438.50	\$1,438.50	\$4,127.00	\$3,250.00	\$13,000.00
Services	\$0.00	\$297.49	\$297.49	\$4,326.08	\$5,625.00	\$22,500.00
Educational/Professional	\$0.00	\$29.40	\$29.40	\$88.20	\$375.00	\$1,500.00
Dues	\$0.00	\$0.00	\$0.00	\$14.99	\$325.00	\$1,300.00
Telecommunications	\$25.45	\$96.30	\$121.75	\$323.62	\$337.50	\$1,350.00
Travel Expenses	\$0.00	\$0.00	\$0.00	\$0.00	\$500.00	\$2,000.00
Promotional	\$0.00	\$0.00	\$0.00	\$0.00	\$200.00	\$800.00
Transfers	\$0.00	\$0.00	\$0.00	\$15,000.00	\$7,500.00	\$30,000.00
Citibank Service Charges	\$0.00	\$30.64	\$30.64	\$87.09	\$90.00	\$360.00
Miscellaneous	\$0.00	\$300.00	\$300.00	\$300.00	\$250.00	\$1,000.00
Subtotal :	\$2,986.13	\$10,935.70	\$13,921.83	\$39,385.43	\$29,902.50	\$119,610.00
TOTAL:	\$58,749.12	\$11,010.87	\$69,759.99	\$183,833.08	\$186,102.50	\$744,410.00

INCOME REPORT

Income Category	September Income	YTD Income
TRIAL BALANCE REPORTED INCOME		
(Deposited to County Trust Fund)		
Filing Fees	\$54,846.58	\$158,000.68
Interest	\$0.00	\$0.00
Credits/Refunds	\$385.00	\$1,135.85
Other	\$0.00	\$19,957.73
Subtotal:	\$55,231.58	\$179,094.26
LIBRARY GENERATED INCOME		
(Deposited to Library CitiBank Acct)		
Photocopier	\$145.00	\$389.55
Computer Printing	\$158.00	\$572.45
Conference Room Rental	\$0.00	\$75.00
Deed Form Sales	\$30.00	\$140.00
MCLE Tape Circulation	\$0.00	\$0.00
24-hour Material Circulation	\$34.00	\$44.00
Extra Computer Time	\$10.00	\$40.00
Lost Book Replacement	\$0.00	\$0.00
Vendor Credits/Refunds	\$0.00	\$0.00
SVCF Deposits	\$0.00	\$0.00
Grants	\$0.00	\$0.00
Overdue Fines	\$0.00	\$0.00
Transfers	\$0.00	\$0.00
Square Transactions	\$0.00	\$0.00
Other	\$0.00	\$0.00
Subtotal:	\$377.00	\$1,261.00
TOTAL:	\$55,608.58	\$180,355.26

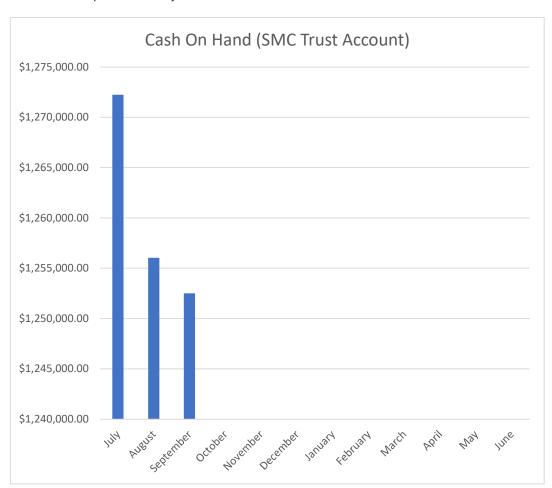
Transaction Date	Item	Debit	Credit	BALANCE
		Beginning Ba	lance 9/1/2024	\$17,237.11
		Ending Bala	nce 9/30/2024:	\$6,839.75
	SEPTEMBER			
9/4/2024	Canva	\$14.99		\$17,222.12
9/4/2024	Wall St. Journal	\$15.57		\$17,206.55
9/5/2024	Square Inc		\$15.48	\$17,222.03
9/6/2024	Joe Kirley #396	\$55.00		\$17,167.03
9/10/2024	Account Analysis	\$30.64		\$17,136.39
9/10/2024	Square Inc		\$15.00	\$17,151.39
9/12/2024	San Jose Mercury News	\$59.60		\$17,091.79
9/16/2024	Paula Edmondson #362	\$661.50		\$16,430.29
9/16/2024	Square Inc		\$15.97	\$16,446.26
9/17/2024	Preply	\$29.40		\$16,416.86
9/17/2024	AT&T	\$96.30		\$16,320.56
9/17/2024	Zip Recruiter	\$9.99		\$16,310.57
9/17/2024	Square Inc		\$8.42	\$16,318.99
9/18/2024	Withdrawal	\$300.00		\$16,018.99
9/18/2024	Square Inc		\$13.54	\$16,032.53
9/18/2024	Peerspace		\$168.10	\$16,200.63
9/19/2024	Lisa Janny #363	\$287.50		\$15,913.13
9/20/2024	Hartford Insurance	\$3,222.00		\$12,691.13
9/24/2024	Maguire Insurance	\$4,153.00		\$8,538.13
9/24/2024	Cavanagh, Smith, Habel Insurance Agency #361	\$715.90		\$7,822.23
9/25/2024	USPS	\$451.75		\$7,370.48
9/30/2024	Rock n Wraps and Kabobs	\$130.73		\$7,239.75
9/30/2024	Deposit		\$377.00	\$7,616.75
9/30/2024	Paula Edmondson #364	\$777.00		\$6,839.75
	TOTAL	LS: \$11,010.87	\$613.51	
		Ending Ba	alance 9/30/24:	\$6,839.75
			thly Difference:	-10,397.36

CASH ON HAND (SMC Trust Account)

PERIOD	TOTAL INCOME*	TOTAL EXPENSES	CASH ON HAND
July	\$72,559.54	\$48,726.22	\$1,272,242.94
August	\$51,303.14	\$67,515.83	\$1,256,030.25
September	\$55,231.58	\$58,749.12	\$1,252,512.71
October			
November			
December			
January			
February			
March			
April			
May			
June			
TOTALS	\$179,094.26	\$174,991.17	

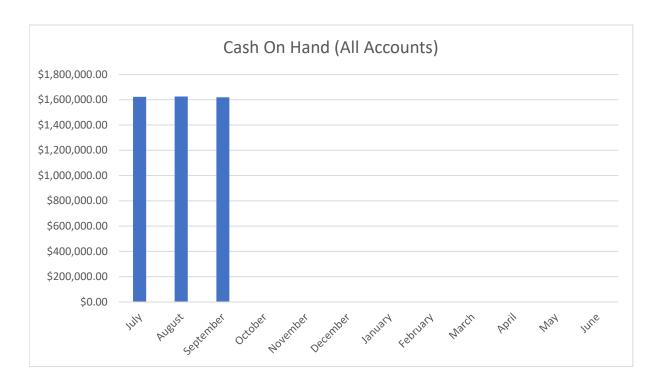
YTD Difference	\$4,103.09
----------------	------------

^{*} Total income deposited in County Trust Fund



Total Cash On Hand (All accounts)

PERIOD	SMC Trust Fund	CitiBank Account	Schwab Account	CalPERS Prefunding Account	TOTAL
July	\$1,272,242.94	\$4,704.69	\$315,767.63	\$30,173.84	\$1,622,889.10
August	\$1,256,030.25	\$17,237.11	\$321,916.15	\$30,173.84	\$1,625,357.35
September	\$1,252,512.71	\$6,839.75	\$327,374.41	\$32,184.00	\$1,618,910.87
October					\$0.00
November					\$0.00
December					\$0.00
January					\$0.00
February					\$0.00
March					\$0.00
April					\$0.00
May					\$0.00
June					\$0.00



	DETAILED MONTHLY EXPENSES				
	ID	Payee	Comments	Amount	
	14506	CalPERS	Classic contributions	\$726.15	
	14507	CalPERS	Classic contributions	\$726.15	
	14508	CalPERS	Pepra contributions	\$319.59	
	14509	CalPERS	Pepra contributions	\$470.28	
	14510	CalPERS	Annual Unfunded Accrued Liability	\$5,128.25	
	14511	CalPERS	Annual Unfunded Accrued Liability	\$164.58	
	14512	LexisNexis-Matthew Bender	Yearly Digital Subscription	\$32,880.00	
			, i	· · · · · · · · · · · · · · · · · · ·	
	14513	LexisNexis-Matthew Bender	Yearly Digital Shipping	\$2,647.10	
	14514	LexisNexis-Matthew Bender	contract # 36577685 Lexis Digital Library contract	\$4,670.11	
	14515	West Group, Thomson Reuters	Library Plan Charges - Print Library	\$3,241.26	
	4.4540		Library Plan Charges - Online Software	#4 740 00	
	14516	West Group,Thomson Reuters	Subscription	\$1,713.60	
	14517	SMC Law Library	Transfer	\$75,000.00	
	14518	USA Direct Cleaning	September 8 Cleanings \$105	\$840.00	
	14519	Office Depot	Office supplies	\$191.21	
	14520	Cubing, Ino	IT Consulting	\$712.50	
	14521	Cubing, Ino	Bluehost Subscription	\$80.97	
	14522	Veterans Information Service	Annual Book	\$30.00	
	14523	Xerox	Meter Usage	\$208.68	
	14524	Courtroom Compendiums	Annual Subscription	\$170.00	
ns	14525	UC Regents (CEB)		\$461.24	
Operations	14526	UC Regents (CEB)		\$343.67	
era	14527	UC Regents (CEB)		\$437.07	
dC	14528	UC Regents (CEB)		\$385.43	
	14529 14530	UC Regents (CEB)		\$182.16	
	14530	UC Regents (CEB)		\$515.08	
	14531	UC Regents (CEB)		\$477.72 \$303.02	
	14532	UC Regents (CEB) UC Regents (CEB)		\$385.43	
	14534	UC Regents (CEB)		\$403.01	
	14535	UC Regents (CEB)		\$494.20	
	14536	UC Regents (CEB)		\$616.16	
		Canva		\$14.99	
		Wall Street Journal	+	\$15.57	
		Account Analysis		\$28.03	
		San Jose Mercury News		\$59.60	
		Paula Edmondson #367		\$598.50	
	10/16/2024			\$29.40	
		ZipRecruiter		\$9.99	
	10/18/2024			\$96.30	
		Thrift Books Global		\$17.58	
		Paula Edmondson #365		\$630.00	
		Lisa Janny #368		\$225.00	
	10/31/2024	Litigation by the Numbers		\$80.00	
			Subtotal:	\$136,729.58	

	Total Monthly Expenses:	\$162,242.50
	Subtotal:	\$25,512.92
Retired Employee Benefits		\$972.17
Active Employee Benefits		\$1,578.70
Medicare & FICA		\$772.43
Woods, Marcia		\$2,820.30
Krehnke, Isabel		\$100.00
Jimenez, Vanessa		\$102.00
Harden, Brittany		\$306.00
Cubing, Isabelle		\$179.52
Cubing, Ino		\$44.00
Conventini, Antonella		\$6,160.00
Brill, Margaret Ruth		\$2,856.00
Bracco, Caroline		\$8,652.80
Blake, Larry		\$969.00

	DETAILED MONTHLY INCOME					
Func	Income Source	Comments	Amount			
	Filing Fees		\$53,947.36			
Las	Interest		\$12,392.60			
Ę	Credits/Refunds		\$385.00			
SMC Trust	Other					
		Subtotal:	\$66,724.96			
	Photocopier		\$126.70			
	Computer Printing		\$124.30			
	Conference Room Rental		\$0.00			
	Deed Form Sales		\$110.00			
	MCLE Tape Circulation		\$0.00			
	24-hour Material Circulation		\$10.00			
ᆂ	Extra Computer Time		\$0.00			
CitiBank	Lost Book Replacement		\$0.00			
黒	Vendor Credits/Refunds		\$0.00			
١٥	SVCF Deposits		\$0.00			
	Grants		\$0.00			
	Overdue Fines		\$20.00			
	Transfers		\$75,000.00			
	Square Transactions		\$0.00			
	Other		\$0.00			
		Subtotal:	\$75,391.00			
		Total Monthly Income:	\$142,115.96			

		October Expenses				Fiscal Year
Expense Category	SMC Trust Acct.	CitiBank Acct.	Acct. Totals	YTD Expenses	Budgeted YTD	Budget
PAYROLL						
Full time	\$14,812.80	\$0.00	\$14,812.80	\$58,944.80	\$66,766.67	\$200,300.00
Part time	\$7,376.82	\$0.00	\$7,376.82	\$29,033.93	\$35,833.33	\$107,500.00
Subtotal :	\$22,189.62	\$0.00	\$22,189.62	\$87,978.73	\$102,600.00	\$307,800.00
BENEFITS						
CalPERS Retirement	\$2,242.17	\$0.00	\$2,242.17	\$9,099.65	\$9,666.67	\$29,000.00
CalPERS UAL	\$5,292.83	\$0.00	\$5,292.83	\$21,171.32	\$18,666.67	\$56,000.00
CalPERS Pension Prefunding*	\$0.00	\$0.00	\$0.00	\$0.00	\$0.00	\$0.00
Medicare & FICA	\$772.43	\$0.00	\$772.43	\$3,049.06	\$3,333.33	\$10,000.00
Prior OASDI	\$0.00	\$0.00	\$0.00	\$0.00	\$0.00	\$0.00
Active Employee Benefits	\$1,578.70	\$0.00	\$1,578.70	\$6,314.80	\$10,666.67	\$32,000.00
Retired Employee Benefits	\$972.17	\$0.00	\$972.17	\$3,888.68	\$5,333.33	\$16,000.00
Subtotal :	\$10,858.30	\$0.00	\$10,858.30	\$43,523.51	\$47,666.67	\$143,000.00
LIBRARY RESOURCES						
New Materials	\$0.00	\$0.00	\$0.00	\$0.00	\$4,833.33	\$14,500.00
Print Resources	\$8,445.45	\$187.74	\$8,633.19	\$25,477.13	\$36,166.67	\$108,500.00
Electronic Resources	\$41,910.81	\$0.00	\$41,910.81	\$71,060.20	\$17,000.00	\$51,000.00
Subtotal :	\$50,356.26	\$187.74	\$50,544.00	\$96,537.33	\$58,000.00	\$174,000.00
OPERATIONAL EXPENSES						
Insurance	\$0.00	\$0.00	\$0.00	\$8,090.90	\$2,833.33	\$8,500.00
Copy Machines	\$208.68	\$0.00	\$208.68	\$834.72	\$833.33	\$2,500.00
Capital Improvements	\$0.00	\$0.00	\$0.00	\$0.00	\$3,333.33	\$10,000.00
Office Supplies	\$191.21	\$0.00	\$191.21	\$1,286.33	\$1,166.67	\$3,500.00
Use Tax	\$0.00	\$0.00	\$0.00	\$0.00	\$0.00	\$0.00
Catering	\$0.00	\$0.00	\$0.00	\$476.78	\$800.00	\$2,400.00
Tech Support	\$712.50	\$0.00	\$712.50	\$3,224.50	\$3,000.00	\$9,000.00
Support Software	\$80.97	\$0.00	\$80.97	\$371.08	\$1,600.00	\$4,800.00
Building Maintenance	\$840.00	\$0.00	\$840.00	\$2,867.50	\$1,700.00	\$5,100.00
Bookkeeping Support	\$0.00	\$1,228.50	\$1,228.50	\$5,355.50	\$4,333.33	\$13,000.00
Services	\$0.00	\$234.99	\$234.99	\$4,561.07	\$7,500.00	\$22,500.00
Educational/Professional	\$0.00	\$29.40	\$29.40	\$117.60	\$500.00	\$1,500.00
Dues	\$0.00	\$0.00	\$0.00	\$14.99	\$433.33	\$1,300.00
Telecommunications	\$19.73	\$96.30	\$116.03	\$439.65	\$450.00	\$1,350.00
Travel Expenses	\$0.00	\$0.00	\$0.00	\$0.00	\$666.67	\$2,000.00
Promotional	\$0.00	\$0.00	\$0.00	\$0.00	\$266.67	\$800.00
Transfers	\$75,000.00	\$0.00	\$75,000.00	\$90,000.00	\$10,000.00	\$30,000.00
Citibank Service Charges	\$0.00	\$28.03	\$28.03	\$115.12	\$120.00	\$360.00
Miscellaneous	\$0.00	\$0.00	\$0.00	\$300.00	\$333.33	\$1,000.00
Subtotal :	\$77,053.09	\$1,617.22	\$78,670.31	\$118,055.74	\$39,870.00	\$119,610.00
TOTAL:	\$160,457.27	\$1,804.96	\$162,262.23	\$346,095.31	\$248,136.67	\$744,410.00

Income Category	October Income	YTD Income
TRIAL BALANCE REPORTED INCOME (Deposited to County Trust Fund)		
	*	4044.040.04
Filing Fees	\$53,947.36	\$211,948.04
Interest	\$12,392.60	\$12,392.60
Credits/Refunds	\$385.00	\$1,520.85
Other	\$0.00	\$19,957.73
Subtotal:	\$66,724.96	\$245,819.22
LIBRARY GENERATED INCOME		
(Deposited to Library CitiBank Acct)		
Photocopier	\$126.70	\$516.25
Computer Printing	\$124.30	\$696.75
Conference Room Rental	\$0.00	\$75.00
Deed Form Sales	\$110.00	\$250.00
MCLE Tape Circulation	\$0.00	\$0.00
24-hour Material Circulation	\$10.00	\$54.00
Extra Computer Time	\$0.00	\$40.00
Lost Book Replacement	\$0.00	\$0.00
Vendor Credits/Refunds	\$0.00	\$0.00
SVCF Deposits	\$0.00	\$0.00
Grants	\$0.00	\$0.00
Overdue Fines	\$20.00	\$20.00
Transfers	\$75,000.00	\$75,000.00
Square Transactions	\$0.00	\$0.00
Other	\$0.00	\$0.00
Subtotal:	\$75,391.00	\$76,652.00
TOTAL:	\$142,115.96	\$322,471.22

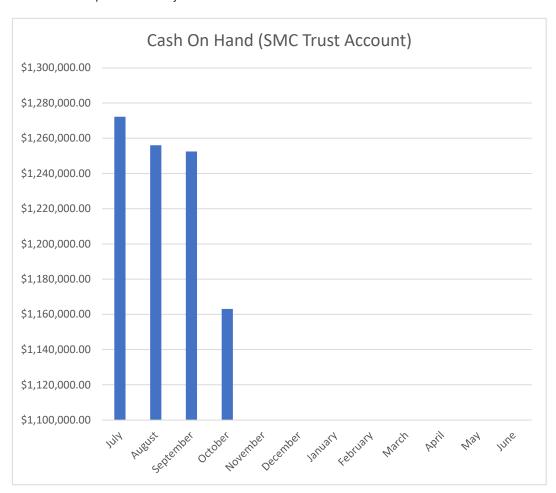
Transaction Date	Item		Debit	Credit	BALANCE
Dute			Beginning Balar	nce 10/1/2024	\$6,839.75
			Ending Baland	ce 10/31/2024	\$80,511.52
	ОСТ	OBER			
10/2/2024	Square Inc			\$11.59	\$6,851.34
10/3/2024	Square Inc			\$27.94	\$6,879.28
10/3/2024	Canva		\$14.99		\$6,864.29
10/4/2024	Square Inc			\$5.50	\$6,869.79
10/8/2024	Square Inc			\$6.72	\$6,876.51
10/8/2024	Wall Street Journal		\$15.57		\$6,860.94
10/8/2024	Account Analysis		\$28.03		\$6,832.91
10/9/2024	Square Inc			\$7.20	\$6,840.11
10/15/2024	San Jose Mercury News		\$59.60		\$6,780.51
10/15/2024	Paula Edmondson #367		\$598.50		\$6,182.01
10/16/2024	Preply Inc		\$29.40		\$6,152.61
10/17/2024	Square Inc			\$9.40	\$6,162.01
10/17/2024	ZipRecruiter		\$9.99		\$6,152.02
10/18/2024	Square Inc			\$3.31	\$6,155.33
10/18/2024	AT&T		\$96.30		\$6,059.03
10/28/2024	Thrift Books Global		\$17.58		\$6,041.45
10/28/2024	Paula Edmondson #365		\$630.00	<u> </u>	\$5,411.45
10/29/2024	Square Inc			\$5.50	\$5,416.95
10/29/2024	Lisa Janny #368		\$225.00		\$5,191.95
10/30/2024	Square Inc			\$3.80	\$5,195.75
10/31/2024	Square Inc			\$4.77	\$5,200.52
10/31/2024	Bank Deposit			\$75,391.00	\$80,591.52
10/31/2024	Litigation by the Numbers		\$80.00		\$80,511.52
		TOTALS:	\$1,804.96	\$75,476.73	
				nce 10/31/24:	\$80,511.52
			Montl	hly Difference:	73,671.7

CASH ON HAND (SMC Trust Account)

PERIOD	TOTAL INCOME*	TOTAL EXPENSES	CASH ON HAND
July	\$72,559.54	\$48,726.22	\$1,272,242.94
August	\$51,303.14	\$67,515.83	\$1,256,030.25
September	\$55,231.58	\$58,749.12	\$1,252,512.71
October	\$66,724.96	\$156,097.33	\$1,163,140.34
November			
December			
January			
February			
March			
April			
May			
June			
TOTALS	\$245,819.22	\$331,088.50	

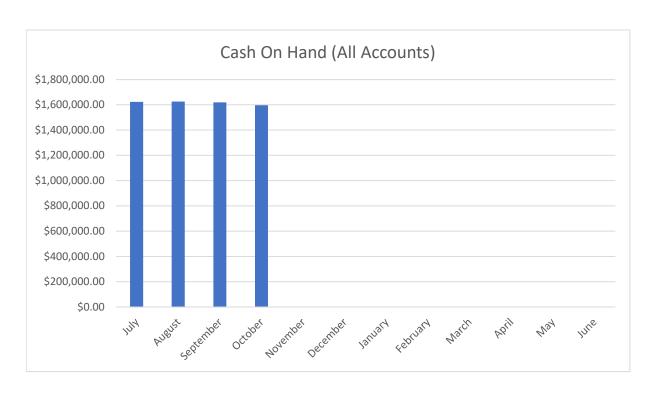
YTD Difference	-\$85,269.28
----------------	--------------

^{*} Total income deposited in County Trust Fund



Total Cash On Hand (All accounts)

PERIOD	SMC Trust Fund	CitiBank Account	Schwab Account	CalPERS Prefunding Account	TOTAL
July	\$1,272,242.94	\$4,704.69	\$315,767.63	\$30,173.84	\$1,622,889.10
August	\$1,256,030.25	\$17,237.11	\$321,916.15	\$30,173.84	\$1,625,357.35
September	\$1,252,512.71	\$6,839.75	\$327,374.41	\$32,184.00	\$1,618,910.87
October	\$1,163,140.34	\$80,511.52	\$320,628.67	\$31,441.29	\$1,595,721.82
November					\$0.00
December					\$0.00
January					\$0.00
February					\$0.00
March					\$0.00
April					\$0.00
May					\$0.00
June					\$0.00



		DETAILED MONT		
	ID	Payee	Comments	Amount
	14539	CalPERS	PEPRA	\$470.28
	14540	CalPERS	PEPRA	\$470.28
	14541	CalPERS	PEPRA	\$470.28
ĺ	14542	CalPERS	PEPRA	\$470.28
ŀ	14543	CalPERS	PEPRA	\$470.28
ŀ	14544	CalPERS	Classic contributions	\$726.15
ŀ	14545	CalPERS	Classic contributions	\$726.15
ŀ				
ŀ	14546	CalPERS	Classic contributions	\$726.15
-	14547	CalPERS	Classic contributions	\$726.15
	14548	CalPERS	Classic contributions	\$726.15
	14549	CalPERS	Annual Unfunded Accrued Liability	\$5,128.25
	14550	CalPERS	Annual Unfunded Accrued Liability	\$164.58
			contract # 36577685 Lexis Digital	
	14551	LexisNexis-Matthew Bender	Library contract	\$4,670.11
	14552	West Group, Thomson Reuters	Library Plan Charges - Print	\$3,501.59
	14553	West Group, Thomson Reuters	Library Plan Charges - Online	\$1,713.60
Ì	14554	Xerox	Meter Usage	\$208.68
İ	14555	Cubing, Ino	October Tech	\$1,237.50
İ	14556	Ingram Library Services	WILLMAKER	\$89.32
ĺ	14557	Ingram Library Services	CREDIT REPAIR	\$18.84
ĺ			OCTOBER 9 CLEANINGS/ STEAM	
	14558	USA Direct Cleaning	CARPET	\$1,310.00
Suc	14559	UC Regents (CEB)		\$442.56
Operations	14560	UC Regents (CEB)		\$367.85
era	14561	UC Regents (CEB)		\$367.85
ဝ	14562	UC Regents (CEB)		\$385.43
	14563	UC Regents (CEB)		\$326.09
	14564	UC Regents (CEB)		\$332.69
[14565	UC Regents (CEB)		\$538.15
	14537	West Group,Thomson Reuters	Library Plan Charges - Print Library Subscription	\$3,241.26
	14538	West Group,Thomson Reuters	Library Plan Charges - Online Software	\$1,118.68
	11/5/2024	Canva		\$14.99
	11/7/2024	AT&T		\$173.27
ſ	11/7/2024	Joe Kirley #366		\$55.00
ſ	11/8/2024	Wall Street Journal		\$15.57
	11/8/2024	Account Analysis Fee		\$28.46
ſ	11/12/2024	Paula Edmondson #369		\$630.00
	11/13/2024	San Jose Mercury News		\$59.60
[11/13/2024	Preply		\$29.40
[11/13/2024	Adobe		\$263.88
		The Sandwich Spot		\$83.38
[ZipRecruiter		\$9.99
	11/19/2024			\$96.30
ĺ	11/25/2024	Alameda County Law Library #370		\$490.63
ļ	11/26/2024	Wayfair		\$327.40
]				400 100 5
			Subtotal:	\$33,423.0

	Blake, Larry	\$522.75
	Bracco, Caroline	\$12,979.20
	Brill, Margaret Ruth	\$4,141.00
	Chaves, Shawn	\$4,554.24
	Conventini, Antonella	\$9,240.00
Benefits	Cubing, Ino	\$22.00
ne	Cubing, Isabelle	\$269.20
	Harden, Brittany	\$306.00
≪ =	Jimenez, Vanessa	\$204.00
ro	Krehnke, Isabel	\$200.00
Payroll	Woods, Marcia	\$4,034.38
	Medicare & FICA	\$1,405.94
	Active Employee Benefits	\$1,578.70
	Retired Employee Benefits	\$972.17
	Subtotal:	\$40,429.58
	Total Monthly Expenses:	\$73,852.63

	DETAILED MON	THLY INCOME	
Fund	Income Source	Comments	Amount
+	Filing Fees		\$51,122.70
rus	Interest		\$0.00
E	Credits/Refunds		\$385.00
SMC Trust	Other	Fiscal Consolidated Pymt-State of Calif	\$16,957.37
		Subtotal:	\$68,465.07
	Photocopier		\$155.00
	Computer Printing		\$124.00
	Conference Room Rental		\$0.00
	Deed Form Sales		\$35.00
	MCLE Tape Circulation		\$0.00
	24-hour Material Circulation		\$20.00
놀	Extra Computer Time		\$10.00
3ar	Lost Book Replacement		\$0.00
CitiBank	Vendor Credits/Refunds		\$0.00
~	SVCF Deposits		\$0.00
	Grants		\$0.00
	Overdue Fines		\$0.00
	Transfers		\$0.00
	Square Transactions		\$0.00
	Other		\$0.00
		Subtotal:	\$344.00
		Total Monthly Income:	\$68,809.07

		November Expenses	3			Fiscal Year
Expense Category	SMC Trust Acct.	CitiBank Acct.	Acct. Totals	YTD Expenses	Budgeted YTD	Budget
PAYROLL						
Full time	\$26,773.44	\$0.00	\$26,773.44	\$85,718.24	\$83,458.33	\$200,300.00
Part time	\$9,699.33	\$0.00	\$9,699.33	\$38,733.26	\$44,791.67	\$107,500.00
Subtotal :	\$36,472.77	\$0.00	\$36,472.77	\$124,451.50	\$128,250.00	\$307,800.00
BENEFITS						
CalPERS Retirement	\$5,982.15	\$0.00	\$5,982.15	\$15,081.80	\$12,083.33	\$29,000.00
CalPERS UAL	\$5,292.83	\$0.00	\$5,292.83	\$26,464.15	\$23,333.33	\$56,000.00
CalPERS Pension Prefunding*	\$0.00	\$0.00	\$0.00	\$0.00	\$0.00	\$0.00
Medicare & FICA	\$1,405.94	\$0.00	\$1,405.94	\$4,455.00	\$4,166.67	\$10,000.00
Prior OASDI	\$0.00	\$0.00	\$0.00	\$0.00	\$0.00	\$0.00
Active Employee Benefits	\$1,578.70	\$0.00	\$1,578.70	\$7,893.50	\$13,333.33	\$32,000.00
Retired Employee Benefits	\$972.17	\$0.00	\$972.17	\$4,860.85	\$6,666.67	\$16,000.00
Subtotal :	\$15,231.79	\$0.00	\$15,231.79	\$58,755.30	\$59,583.33	\$143,000.00
LIBRARY RESOURCES						
New Materials				\$0.00	\$6,041.67	\$14,500.00
Print Resources	\$9,611.63	\$580.79	\$10,192.42	\$35,669.55	\$45,208.33	\$108,500.00
Electronic Resources	\$7,502.39	\$0.00	\$7,502.39	\$78,562.59	\$21,250.00	\$51,000.00
Subtotal :	\$17,114.02	\$580.79	\$17,694.81	\$114,232.14	\$72,500.00	\$174,000.00
OPERATIONAL EXPENSES						
Insurance	\$0.00	\$0.00	\$0.00	\$8,090.90	\$3,541.67	\$8,500.00
Copy Machines	\$208.68	\$0.00	\$208.68	\$1,043.40	\$1,041.67	\$2,500.00
Capital Improvements	\$0.00	\$0.00	\$0.00	\$0.00	\$4,166.67	\$10,000.00
Office Supplies	\$0.00	\$327.40	\$327.40	\$1,613.73	\$1,458.33	\$3,500.00
Use Tax	\$0.00	\$0.00	\$0.00	\$0.00	\$0.00	\$0.00
Catering	\$0.00	\$83.38	\$83.38	\$560.16	\$1,000.00	\$2,400.00
Tech Support	\$1,237.50	\$0.00	\$1,237.50	\$4,462.00	\$3,750.00	\$9,000.00
Support Software	\$0.00	\$263.88	\$263.88	\$634.96	\$2,000.00	\$4,800.00
Building Maintenance	\$1,310.00	\$55.00	\$1,365.00	\$4,232.50	\$2,125.00	\$5,100.00
Bookkeeping Support	\$0.00	\$630.00	\$630.00	\$5,985.50	\$5,416.67	\$13,000.00
Services	\$0.00	\$9.99	\$9.99	\$4,571.06	\$9,375.00	\$22,500.00
Educational/Professional	\$0.00	\$29.40	\$29.40	\$147.00	\$625.00	\$1,500.00
Dues	\$0.00	\$0.00	\$0.00	\$14.99	\$541.67	\$1,300.00
Telecommunications	\$0.00	\$269.57	\$269.57	\$709.22	\$562.50	\$1,350.00
Travel Expenses	\$0.00	\$0.00	\$0.00	\$0.00	\$833.33	\$2,000.00
Promotional	\$0.00	\$0.00	\$0.00	\$0.00	\$333.33	\$800.00
Transfers	\$0.00	\$0.00	\$0.00	\$90,000.00	\$12,500.00	\$30,000.00
Citibank Service Charges	\$0.00	\$28.46	\$28.46	\$143.58	\$150.00	\$360.00
Miscellaneous	\$0.00	\$0.00	\$0.00	\$300.00	\$416.67	\$1,000.00
Subtotal :	\$2,756.18	\$1,697.08	\$4,453.26	\$122,509.00	\$49,837.50	\$119,610.00
TOTAL:	\$71,574.76	\$2,277.87	\$73,852.63	\$419,947.94	\$310,170.83	\$744,410.00

INCOME REPORT

Income Category	November Income	YTD Income
TRIAL BALANCE REPORTED INCOME		
(Deposited to County Trust Fund)		
Filing Fees	\$51,122.70	\$263,070.74
Interest	\$0.00	\$12,392.60
Credits/Refunds	\$385.00	\$1,905.85
Other	\$16,957.37	\$36,915.10
Subtotal:	\$68,465.07	\$314,284.29
LIBRARY GENERATED INCOME		
(Deposited to Library CitiBank Acct)		
Photocopier	\$155.00	\$671.25
Computer Printing	\$124.00	\$820.75
Conference Room Rental	\$0.00	\$75.00
Deed Form Sales	\$35.00	\$285.00
MCLE Tape Circulation	\$0.00	\$0.00
24-hour Material Circulation	\$20.00	\$74.00
Extra Computer Time	\$10.00	\$50.00
Lost Book Replacement	\$0.00	\$0.00
Vendor Credits/Refunds	\$0.00	\$0.00
SVCF Deposits	\$0.00	\$0.00
Grants	\$0.00	\$0.00
Overdue Fines	\$0.00	\$20.00
Transfers	\$0.00	\$75,000.00
Square Transactions	\$0.00	\$0.00
Other	\$0.00	\$0.00
Subtotal:	\$344.00	\$76,996.00
TOTAL:	\$68,809.07	\$391,280.29

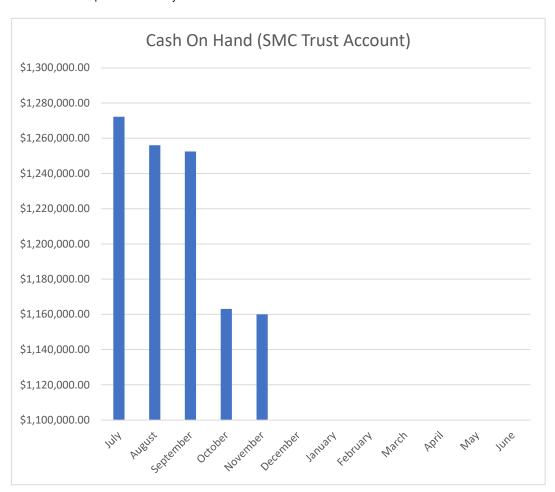
Transaction Date	ltem	Debit	Credit	BALANCE
Date		Beginning Bala	nce 11/1/2024	\$80,511.52
		Ending Balan	ce 11/30/2024:	\$78,780.23
	NOVEMBER			
11/5/2024	Canva	\$14.99		\$80,496.53
11/7/2024	AT&T	\$173.27		\$80,323.26
11/7/2024	Joe Kirley #366	\$55.00		\$80,268.26
11/7/2024	Square Inc		\$62.19	\$80,330.45
11/8/2024	Wall Street Journal	\$15.57		\$80,314.88
11/8/2024	Account Analysis Fee	\$28.46		\$80,286.42
11/12/2024	Paula Edmondson #369	\$630.00		\$79,656.42
11/13/2024	San Jose Mercury News	\$59.60		\$79,596.82
11/13/2024	Preply	\$29.40		\$79,567.42
11/13/2024	Adobe	\$263.88		\$79,303.54
11/14/2024	The Sandwich Spot	\$83.38		\$79,220.16
11/19/2024	ZipRecruiter	\$9.99		\$79,210.17
11/19/2024	AT&T	\$96.30		\$79,113.87
11/20/2024	Peerspace		\$123.00	\$79,236.87
11/21/2024	Square Inc		\$4.04	\$79,240.91
11/22/2024	Square Inc		\$9.64	\$79,250.55
11/25/2024	Alameda County Law Library #370	\$490.63		\$78,759.92
11/26/2024	Wayfair	\$327.40		\$78,432.52
11/26/2024	Square Inc		\$3.71	\$78,436.23
11/27/2024	Deposit		\$344.00	\$78,780.23
			_	
	TOTALS	s: \$2,277.87	\$546.58	
		Ending Bala	ance 11/30/24:	\$78,780.23
Monthly Difference:				

CASH ON HAND (SMC Trust Account)

PERIOD	TOTAL INCOME*	TOTAL EXPENSES	CASH ON HAND	
July	\$72,559.54	\$48,726.22	\$1,272,242.94	
August	\$51,303.14	\$67,515.83	\$1,256,030.25	
September	\$55,231.58	\$58,749.12	\$1,252,512.71	
October	\$66,724.96	\$156,097.33	\$1,163,140.34	
November	\$68,465.07	\$71,588.10	\$1,160,017.31	
December				
January				
February				
March				
April				
May				
June				
TOTALS	\$314,284.29	\$402,676.60		

1 1 D Difference -\$88,392.31	YTD Difference	-\$88,392.31
---------------------------------	----------------	--------------

^{*} Total income deposited in County Trust Fund



Total Cash On Hand (All accounts)

PERIOD	SMC Trust Fund	CitiBank Account	Schwab Account	CalPERS Prefunding Account	TOTAL
July	\$1,272,242.94	\$4,704.69	\$315,767.63	\$30,173.84	\$1,622,889.10
August	\$1,256,030.25	\$17,237.11	\$321,916.15	\$30,173.84	\$1,625,357.35
September	\$1,252,512.71	\$6,839.75	\$327,374.41	\$32,184.00	\$1,618,910.87
October	\$1,163,140.34	\$80,511.52	\$320,628.67	\$31,441.29	\$1,595,721.82
November	\$1,160,017.31	\$78,780.23	\$332,313.10	\$31,987.83	\$1,603,098.47
December					\$0.00
January					\$0.00
February					\$0.00
March					\$0.00
April					\$0.00
May					\$0.00
June					\$0.00

